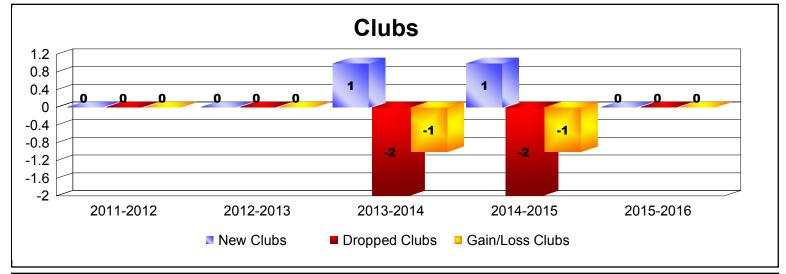
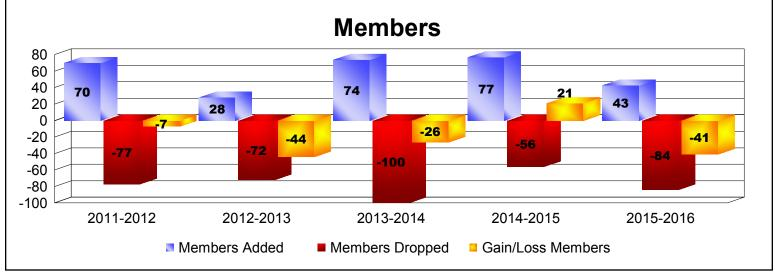
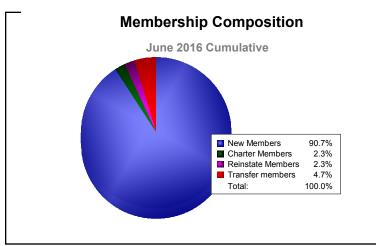
District 410 D

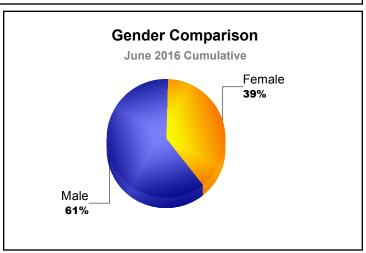
As of June 2016 Cumulative

Year	New Clubs	Dropped Clubs	Gain/ Loss Clubs	New Members	Charter Members	Reinstate Members	Transfer Members	Total Member Added	Total Members Dropped	Gain/ Loss Members
2011-2012	0	0	0	62	0	2	6	70	-77	-7
2012-2013	0	0	0	25	1	1	1	28	-72	-44
2013-2014	1	-2	-1	45	24	2	3	74	-100	-26
2014-2015	1	-2	-1	51	21	2	3	77	-56	21
2015-2016	0	0	0	39	1	1	2	43	-84	-41
Average	0	-1	0	44	9	2	3	58	-78	-19









MBR0065 Page 1 of 1 9/15/2016 10:47:06AM